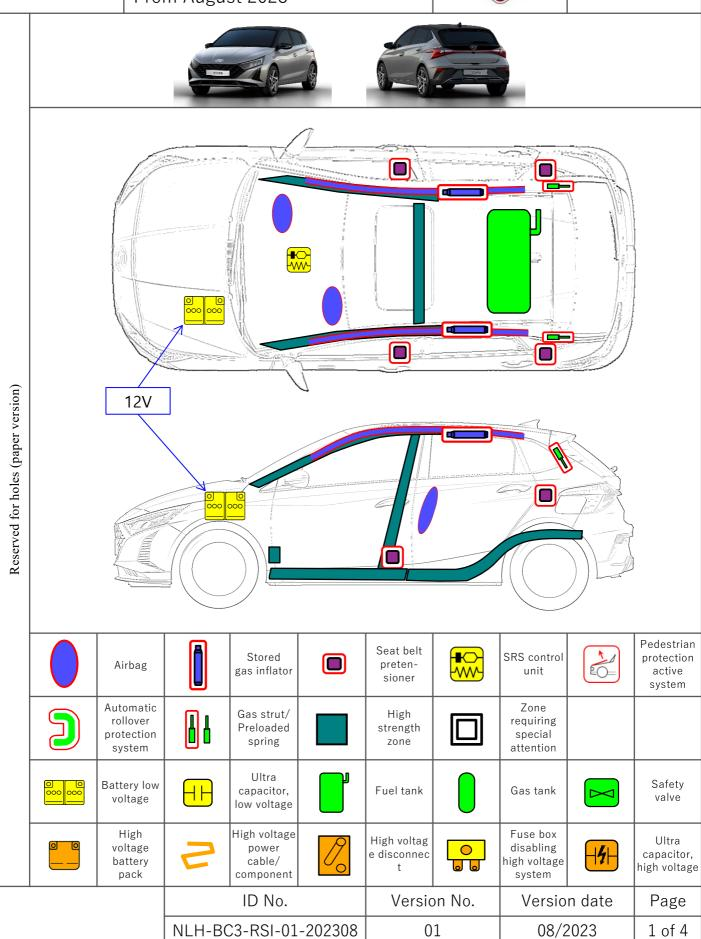


Hyundai i20

Hatchback, 5 doors From August 2023





1. Identification / recognition

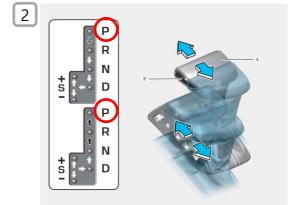


2. Immobilisation / stabilisation / lifting

■ Immobilisation





Pull up the parking brake as far as possible



If automatic transmission: move shift lever to parking position (P)

■ Lifting positions at car underbody●





ID No.	Version No.	Version date	Page
NLH-BC3-RSI-01-202308	01	08/2023	2 of 4

3. Disable direct hazards / safety regulations

■ Access to the battery







Pull the release lever to unlatch the hood. The hood should pop open slightly.



Raise the hood slightly, push the secondary latch up (1) inside of the hood center and lift the hood (2)



<mark>。。</mark>12 V

■ Disabling procedure

- 1 Turn the ignition switch off
- 2 Disconnect the negative(-) terminal



3 Disconnect the positive(+) terminal

4. Access to the occupants

■ Glass

1: Laminated

2-5: Tempered

■ Vehicle body

Hardened Steel



5. Stored energy / liquids / gases / solids

■ Fuel Tank



Battery



12 V

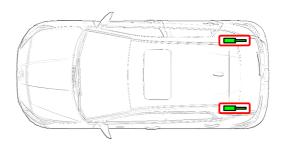
	ID No.	Version No.	Version date	Page
	NLH-BC3-RSI-01-202308	01	08/2023	3 of 4

6. In case of fire

■ Gas Strut



· Risk of missile effect of tailgate.

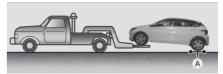


8. Towing / transportation / storage

■ OK







[A] : Dolly

■ NOT OK





ID No.	Version No.	Version date	Page
NLH-BC3-RSI-01-202308	01	08/2023	4 of 4